


DOT

4.0

330464Q3

Project
Type
Notes
Quantity
Date

GENERAL Wall, Surface Bronze IP20 Interior Output: 1210 lm CIE flux code: 10 35 66 47 100 **LED** $2700\,\mathrm{K}$ $CRI \geq 90$ L80/55000h $2\,\mathrm{SDCM}$ **ELECTRICAL** phase-cut dim 220 - 240 V Total connected power $21.1\,\mathrm{W}$ Class 1 **PHYSICAL** Length 301 mm Width 65 mm Height 75 mm 0.73 kg

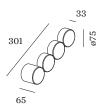




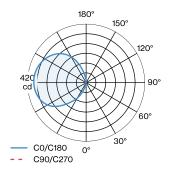




Wall surface luminaire made from aluminium; surface Bronze; wet painted, matt smooth; with COB (Chip on Board) technology for maximum efficiency; phase-cut dim; light colour 2700 K; binning initial $\text{MacAdam} \leq 2 \, \text{SDCM}; \text{CRI} \geq 90; 220 - 240 \, \text{V}; \text{degree of protection IP20}; \text{PC1}; \text{driver included}; \text{light source replaceable by an authorized professional}; \text{control gear replaceable by end-user};$



LIGHT DISTRIBUTION



February 23, 2024



DOT

4.0

330464Q3

February 23, 2024