


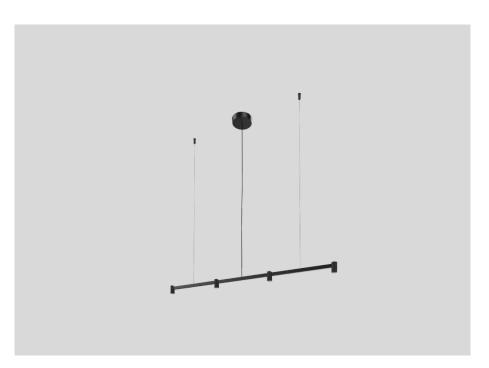
## **TRACE**CHANDELIER 1.0

253564B3

| Project  |
|----------|
| Туре     |
| Notes    |
| Quantity |
| Date     |

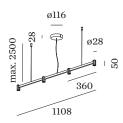
| GENERAL   |
|---|
| Ceiling, Suspended  |
| Black Matt  |
| RAL 9005 <sup>a</sup>   |
| IP20  |
| Interior  |
| Output: 720 lm  |
| LED   |
| 2700 K  |
| 2 SDCM  |
| OPTICAL   |
| Flood, Beam angle 34°   |
|   |
| ELECTRICAL  |
| nhase-cut dim   |
| phase-cut dim   |
| phase-cut dim   |
| phase-cut dim<br>220 - 240 V  |
| phase-cut dim 220 - 240 V Total connected power 11.0 W Class 2 PHYSICAL                             |
| phase-cut dim 220 - 240 V Total connected power 11.0 W Class 2 PHYSICAL                             |
| phase-cut dim 220 - 240 V Total connected power 11.0 W Class 2                                      |
| phase-cut dim 220 - 240 V Total connected power 11.0 W Class 2  PHYSICAL Length 1108 mm Width 28 mm |







Ceiling suspended luminaire made from aluminium; with 4 spotlights; inclusive adjustable cable suspension max. 2500mm; surface Black Matt; powder coated, matt texture; RAL 9005; with COB (Chip on Board) technology for maximum efficiency; phase-cut dim; light colour 2700 K; binning initial MacAdam  $\leq$  2 SDCM; CRI  $\geq$  90; beam angle 34°; 220 - 240 V; degree of protection IP20; PC2; driver included; light source replaceable by an authorized professional; control gear replaceable by end-user;



March 7, 2024