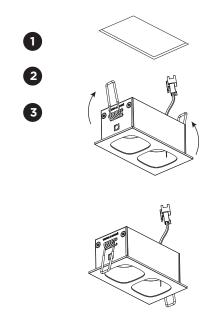
PIRRO ceiling recessed

INSTALLATION INSTRUCTIONS | MAY 2020

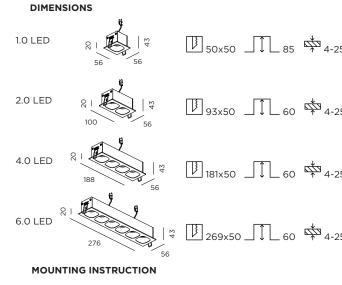




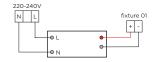
Driver must be powered off before connecting cables.

Before connecting the luminaire/LED module to the driver please make sure the driver is not powered but disconnected from the mains. The driver can only be powered when the luminaire/LED module is already connected. Disregarding this instruction might damage or even destroy the luminaire/LED module.

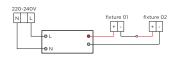




- Make a hole in the ceiling according to the prescribed dimensions.
- POWER CONNECTION
 Always use a driver according to the specifications of the LED module.



SERIAL CONNECTION



3 Push the springs up and insert the fixture in the ceiling hole.