## Datasheet

# **SENSE 68 Double**

CITIZEN

Manufacture:NEKO LIGHTING AGType:SENSE Modular Downlight ST24-9272422F-WW

#### General

- Indoor
- Downlight
- Recessed
- Version: trimless square
- Housing: white
- Reflector: white
- IP 20

### LED

- 2700K
- CRI 90
- LED Output: 2\*1100lm
- System Output: 2\*750lm
- 50000h@L80B10
- SDCM: 3

#### Optics

- Beam angle: 24°
- UGR <19

#### Electric

- LED Driver: ON-OFF
- LED Power: 2\*11W
- System Power: 2\*13W
- 2\*31V
- 350mA

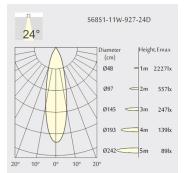
#### Dimensions

- Measurement: 133mm x 68mm
- Cutout: 133mm x 68mm
- Height: 98mm
- Ceiling height: 148mm
- Pivot: max. 30°
- Rotation: 355°

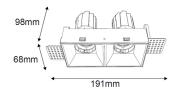
#### Description


Square recessed ceiling downlight made of die-cast aluminium with white powder-coating finish (RAL 9016) and white reflector; ON-OFF Driver; LED 2\*11W; measurement 133mm x 68mm; ceiling cutout of 133mm x 68mm with a trimless mounting; CCT 2700K with an LED Output of 2\*1100lm; high color rendering at an index of CRI90; after a lifetime of 50000h min. 80% of the luminous flux with energy efficient CITIZEN LED Chips; 5 years warranty; narrow beam characteristic with 24° beam angle; lighting perfectly suitable for reading, writing as well as computer and control work according to DIN EN 12464-1 (UGR<19); degree of housing protection according to DIN EN 60529 (IP20); light source replaceable by a qualified electrician; driver replaceable by a qualified electrician

#### Light distribution



#### **Technical drawing**





The technical data represent rated values for an ambient temperature of 25°C. The data values for the luminous flux are initially subject to a tolerance of +/- 10%, those for the electrical connected load are initially subject to a tolerance of +/- 10%, and those for the colour temperature are initially subject to a tolerance of +/- 150 K. No liability is assumed for typographical or printing errors. The general terms and conditions of NEKO Lighting AG apply.



